

## How to Make a Beeswax Sandwich Pouch




Lay wrap with the right side facing down.




Fold the other corner over and tuck flap into the first corner to secure.



Fold corner to corner.



Open at top to reveal pocket. Place sandwich or snack inside the pocket.



Fold left corner over at 1/3 point along the bottom edge.



Fold down top flap to secure. You can fold flap several times to make more secure.